**CRS-CHR-ST** 

<u></u>—21" —

—28"<del>—</del>

**CRS-CHR-ST** 

**├**─21" ─ |

<del>---</del>28"--

36"

## Standard Features:

Patented weight balanced mechanism Monofilament elastic webbing suspension Premium high-density, high-resiliency molded

foam seat cushion

Down encased cushioning

Channeled back and seat cushion

Semi-attached back cushion

Tight seat cushion

Single-needle top-stitch

Manual articulating headrest

Lifetime warranty on frame and suspension

Quick-ship delivery

Ten year warranty on mechanism

## **Options:**

Disc base available in Natural Walnut or Brushed Metal

Four star base available in Antique Brass, Burnished Bronze, or Polished Nickel

Please use actual leather, fabric, Crypton®, Sunbrella® and Ultrasuede® swatches when specifying furniture as the colors shown may vary due to the printing process.

Wall Clearance: ST - 14", LG - 16", XL - 18"

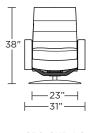
## 40"

CRS-CHR-XL

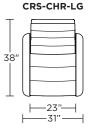
-31"-

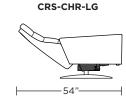






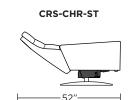
**CRS-CHR-LG** 





**CRS-CHR-LG** 

38"



**CRS-CHR-ST** 

## CIRRUS

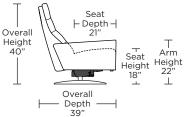


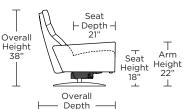
**CRS-OTO-ST** 

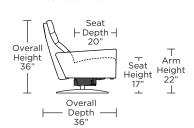
**CRS-OTO-ST** 











Scale: 1/4 inch = 1 foot All dimensions are approximate and subject to change. Specify components from the sitting position.

V.03.28.19